Crime Statistics

Crime Analysis Study Area:

= York - Crimes against Taxis and Taxi Drivers whilst on duty

Study Period Start:

= 01/01/2010

Study Period End:

= 31/10/2010

Date Study Completed

= 25/11/2010

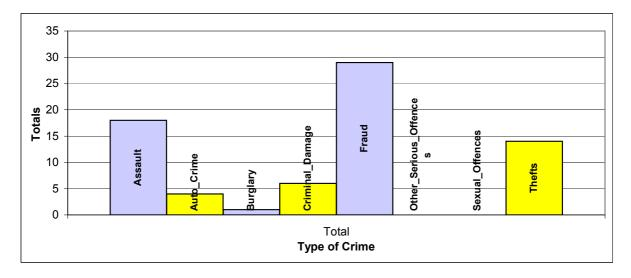
Number of Months in Study Period

Geocoding Accuracy Rate

= 95%

Crime Group	Total
Assault	18
Auto_Crime	4
Burglary	1
Criminal_Damage	6
Fraud	29
Other_Serious_Offences	0
Sexual_Offences	0
Thefts	14
Grand Total	72

A Table of Crime in the Study Area (Above) and corresponding Graph (Below)



A Table of Crime by Crime Group and then Crime Type

EVENT_GROUP	HO_DESCRIPTION	Total
ASSAULT	ACTUAL BODILY HARM WITHOUT INTENT	6
	ASSAULT WITHOUT INJURY	5
	PUBLIC FEAR, ALARM OR DISTRESS	1
	RACIALLY OR RELIGIOUSLY AGGRAVATED ACTUAL BODILY	1
	RACIALLY OR RELIGIOUSLY AGGRAVATED PUBLIC FEAR,	5
AUTO_CRIME	THEFT FROM VEHICLE	4
BURGLARY	BURGLARY IN A BUILDING OTHER THAN A DWELLING	1
CRIMINAL_DAMAGE	CRIMINAL DAMAGE TO VEHICLES	6
FRAUD	OTHER FRAUD	29
THEFTS	OTHER THEFT OR UNAUTHORISED TAKING	10
	ROBBERY OF BUSINESS PROPERTY	1
	ROBBERY OF PERSONAL PROPERTY	3
Grand Total		72

This Report Includes:

Violence against taxi drivers Stolen property from taxis Damage to vehicles Making off without payment

This Report Does Not Include:

Violence between passengers
Offences committed by Taxi Drivers on duty
People impersonating Taxi Drivers
People using Taxis to leave the scene of a crime

Search Completed By:

Looking at the details of the crime for the word 'TAXI'

Key Points

A number of thefts were of mobile phones

The other common type was taking money from the driver

The most common offence was making off without payment after leaving the car at the destination to get the money, but then not returning

Most of the criminal damages were when the passenger has had an altercation with the driver then damaged the outside of the vehicle. The others where of taxi's waiting for business.

A Table of Crime by Month of the Year and Hour of the Day in the Study Area

Month	Total
Jan	8
Feb	10
Mar	7
Apr	7
May	5
Jun	9

Month	Total
Jul	8
Aug	7
Sep	4
Oct	7
Nov	0
Dec	0

Grand Total

•	_

7.2

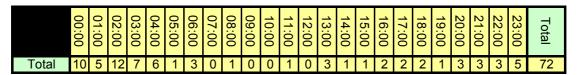
Crime Day	Total
Mon	12
Tue	2
Wed	8
Thu	5
Fri	12
Sat	13
Sun	20
Grand Total	72
•	•

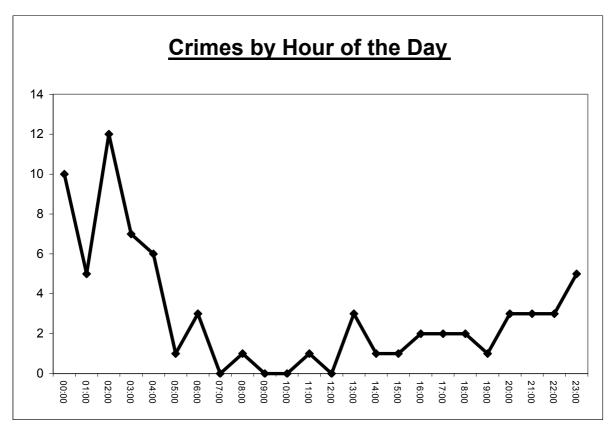
Expected Average Crime per Month =

Expected Average Crime per Day =

10.3

A Table and Graph of Crime by Hour of the Day in the Study Area





Details of the Racial Crimes

RP IS TAXI DRIVER AND WHILST TAKING 4 MALES ON A FAIR 2 BECOME RACIALLY ABUSIVE AGAINST MUSLIM DRIVER INCLUDING SAYING "I HATE MUSLIMS" CAUSING DRIVER HARRASMENT ALARM AND DISTRESSTHE OTHER 2 TRY TO QUIET THEM DOWN RP DRIVES TO ACOMB POLICE STATION

TAXI DRIVER PICKS FARE UP FROM THE TAXI RANK AND WHEN ASKED HIM HE CAN WAIT FOR THE PASSENGERS BOYFRIEND THE TAXI DRIVER REFUSED AND WHEN THIS WAS SAID THE PASSENGER STARTED TO MAKE REFERENCE TOWARDS THE DRIVERS ORIGIN AND STATED SEVERAL TIMES TO GET BAC

TAXI DRIVER PICKS UP FARE IN CITY CENTRE THREE MALE GET IN TAXI ON ROUTE TO DESTINATION WHICH IS YORK TRAIN STATION THE THREE MALES SUBJECT TAXI DRIVER TO VERBAL RACIST ABUSE AS TAXI APPROACHES ROUGIER STREET ONE OF THE REAR PASSENGERS PUNCHES TAXI DRIV

SUSPECT CALLS TURKISH TAXI DRIVER 'TURKISH CUNT'

OFFENDER BECOMES HIGHLY ABUSIVE AND RACIALLY ABUSES TAXI DRIVER. INCIDENT WITNESSED BY MEMBERS OF THE PUBLIC WHO CONTACT POLICE AND OFFENDER ARRESTED.

NAMED OFFENDER GETS IN TO VERBAL DISPUTE WITH TAXI DRIVER WHOM IS OFF TURKISH ORIGIN. OFFENDER SPITS IN TAXI DRIVERS FACE AND SAYS "FUCK OFF YOU FOREIGN BASTARD TO WORK IN YOUR OWN COUNTRY".

Patterns

There is no real pattern of the locations of the racial incidents except many of the assaults were in the city centre and making off without payment is popular in Acomb/Holgate/Dringhouses/Westfield area

They all occurred between 5pm-5am and tended to be at the drinking hotspots in City Centre e.g. Rougier Street, Gallery Nightclub, and Parliament St and Blake Street

